LEVEL

ASSEMBLY INSTRUCTION

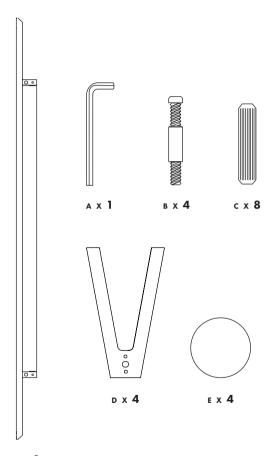
WOUD

THE LEVEL DAYBED IS MADE WITH CARE FROM LONG LASTING NATURAL MATERIALS. IT IS INTENDED TO FIT INTO THE INFORMAL CONTEMPORARY INTERIOR WHILE COMMUNICATING STABILITY, COMFORT, AND CRAFT. WE HOPE YOU FEEL SECURE BEING SUPPORTED BY ITS STURDY SAWHORSE BASE AND FIND COMFORT IN ITS PLUSH LEATHER MATTRESS.

MSDS STUDIO

ASSEMBLY INSTRUCTION

PLEASE GO THROUGH THE FOLLOWING STEPS CAREFULLY. RETAIN THIS MANUAL FOR FUTURE REFERENCE TO ENSURE THAT YOUR NEW ITEM IS CORRECTLY ASSEMBLED IN CASE IT SHOULD BE DISASSEMBLED OR MOVED. WE ARE NOT RESPONSIBLE FOR ANY FAULTS OR DAMAGES CAUSED BY NOT FOLLOWING THESE INSTRUCTIONS CORRECTLY.

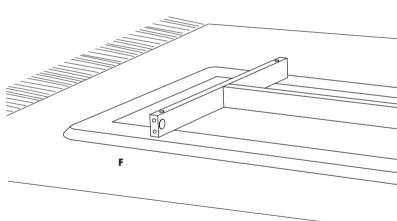




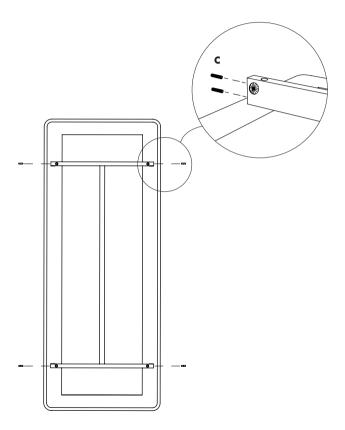
TOOLS NEEDED



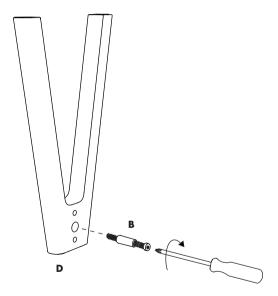
WE RECOMMEND THAT YOU PLACE THE WOODEN FRAME ON A CARPET



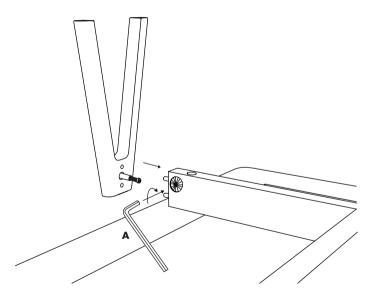
APPLY THE DOWELS IN THE FRAME



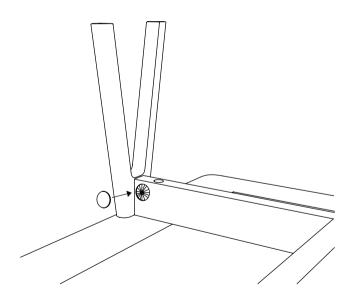
MOUNT THE SCREWS IN THE LEGS



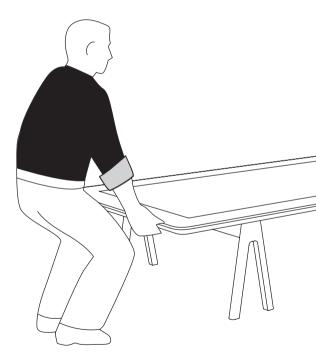
TIGTHEN THE LEGS ONTO THE FRAME BY USING THE HEX KEY




APPLY THE END CAPS



FLIP THE FRAME AND PUT THE MATTRESS ON TOP





DESIGNED BY MSDS STUDIO